PUBLISHED VERSION

F. Aharonian... B. Nicholas... G. Rowell... et al. **Discovery of VHE γ-rays from the BL Lacertae object PKS 0548-322** Astronomy and Astrophysics, 2010; 521(7):1-6

© ESO 2010. Article published by EDP Sciences

Originally published: http://dx.doi.org/10.1051/0004-6361/200912363

PERMISSIONS

https://www.aanda.org/index.php?option=com_content&view=article&id=863&Itemid=295

Green Open Access

The Publisher and A&A encourage arXiv archiving or self-archiving of the final PDF file of the article exactly as published in the journal and without any period of embargo.

19 September 2018

Discovery of VHE γ -rays from the BL Lacertae object PKS 0548–322

F. Aharonian^{1,13}, A. G. Akhperjanian², G. Anton¹⁶, U. Barres de Almeida^{8,*}, A. R. Bazer-Bachi³, Y. Becherini¹², B. Behera¹⁴, W. Benbow¹, K. Bernlöhr^{1,5}, A. Bochow¹, C. Boisson⁶, J. Bolmont¹⁹, V. Borrel³, J. Brucker¹⁶, F. Brun¹⁹, P. Brun⁷, R. Bühler¹, T. Bulik²⁴, I. Büsching⁹, T. Boutelier¹⁷, P. M. Chadwick⁸, A. Charbonnier¹⁹, R. C. G. Chaves¹, A. Cheesebrough⁸, L.-M. Chounet¹⁰, A. C. Clapson¹, G. Coignet¹¹, M. Dalton⁵, M. K. Daniel⁸, I. D. Davids^{22,9}, B. Degrange¹⁰, C. Deil¹, H. J. Dickinson⁸, A. Djannati-Atai¹², W. Domainko¹, L. O'C. Drury¹³, F. Duboi¹¹, G. Dubus¹⁷, J. Dyks²⁴, M. Dyrda²⁸, K. Egberts¹, D. Emmanoulopoulos¹⁴, P. Espigat¹², C. Farnier¹⁵, F. Feinstein¹⁵, A. Fiasson¹¹, A. Förster¹, G. Fontaine¹⁰, M. Füßling⁵, S. Gabici¹³, Y. A. Gallant¹⁵, L. Gérard¹², D. Gerbig²¹, B. Giebels¹⁰, J. F. Glicenstein⁷, B. Glück¹⁶, P. Goret⁷, D. Göring¹⁶, D. Hauser¹⁴, M. Hauser¹⁴, S. Heinz¹⁶, G. Heinzelmann⁴, G. Henri¹⁷, G. Hermann¹, J. A. Hinton²⁵, A. Hoffmann¹⁸, W. Hofmann¹, M. Holleran⁹, S. Hoppe¹, D. Horns⁴, A. Jacholkowska¹⁹, O. C. de Jager⁹, C. Jahn¹⁶, I. Jung¹⁶, K. Katarzyński²⁷, U. Katz¹⁶, S. Kaufmann¹⁴, E. Kendziorra¹⁸, M. Kerschhaggl⁵, D. Khangulyan¹, B. Khélifi¹⁰, D. Keogh⁸, W. Kluźniak²⁴, T. Kneiske⁴, Nu. Komin⁷, K. Kosack¹, G. Lamanna¹¹, J.-P. Lenain⁶, T. Lohse⁵, V. Marandon¹², J. M. Martin⁶, O. Martineau-Huynh¹⁹, A. Marcowith¹⁵, J. Masbou¹¹, D. Maurin¹⁹, T. J. L. McComb⁸, M. C. Medina⁶, R. Moderski²⁴, E. Moulin⁷, M. Naumann-Godo¹⁰, M. de Naurois¹⁹, D. Nedbal²⁰, D. Nekrassov¹, B. Nicholas²⁶, J. Niemiec²⁸, S. J. Nolan⁸, S. Ohm¹, J.-F. Olive³, E. de Oña Wilhelmi^{1,12,29}, K. J. Orford⁸, M. Ostrowski²³, M. Panter¹, M. Paz Arribas⁵, G. Pedaletti¹⁴, G. Pelletier¹⁷, P.-O. Petrucci¹⁷, S. Pita¹², G. Pühlhofer¹⁴, M. Punch¹², A. Quirrenbach¹⁴, B. C. Raubenheimer⁹, M. Raue^{1,29}, S. S

(Affiliations can be found after the references)

Received 21 April 2009 / Accepted 23 June 2010

ABSTRACT

Aims. PKS 0548–322 (z = 0.069) is a "high-frequency-peaked" BL Lac object and a candidate very high energy (VHE, E > 100 GeV) γ -ray emitter, due to its high X-ray and radio flux. Observations at the VHE band provide insights into the origin of very energetic particles present in this source and the radiation processes at work.

Methods. We report observations made between October 2004 and January 2008 with the HESS array, a four imaging atmospheric-Cherenkov telescopes. Contemporaneous UV and X-ray observations with the Swift satellite in November 2006 are also reported.

Results. PKS 0548–322 is detected for the first time in the VHE band with HESS We measure an excess of 216 γ -rays corresponding to a significance of 5.6 standard deviations. The photon spectrum of the source is described by a power-law, with a photon index of $\Gamma = 2.86 \pm 0.34_{\rm stat} \pm 0.10_{\rm sys}$. The integral flux above 200 GeV is ~1.3% of the flux of the Crab Nebula, and is consistent with being constant in time. Contemporaneous Swift/XRT observations reveal an X-ray flux between 2 and 10 keV of $F_{2-10 \text{ keV}} = (2.3 \pm 0.2) \times 10^{-11} \text{ erg cm}^{-2} \text{ s}^{-1}$, an intermediate intensity state with respect to previous observations. The spectral energy distribution can be reproduced using a simple one-zone synchrotron self Compton model, with parameters similar those observed for other sources of this type.

Key words. gamma rays: observations – galaxies: active – BL Lacertae objects: individual: PKS 0548–322

1. Introduction

BL Lacertae objects (BL Lacs) are an extreme class of active galactic nuclei (AGN). The spectrum of these peculiar objects, which is flat and associated with compact sources in the radio, extends up to the γ -ray band. None or weak emission lines are detected, and the radio and optical emission is highly polarized. BL Lacs are characterized by a rapid variability in all energy

ranges, and display jets with apparent superluminal motions. The extreme properties of BL Lacs are explained by relativistic beaming, i.e. of a relativistic bulk motion of the emitting region towards the observer (see e.g. Blandford & Rees 1978; Urry & Padovani 1995).

The observed spectral energy distribution (SED) of BL Lacs usually shows (in a νF_{ν} representation) two spectral components. The first peak is located in the radio to X-ray range, whereas the second is at higher energies, sometimes in the VHE range. The SED is commonly explained by two different types

^{*} Supported by CAPES Foundation, Ministry of Education of Brazil.

of models. In leptonic models, the lower energy peak is produced by synchrotron emission of relativistic leptons in a jet that points towards the observer. The second peak originates in the "inverse-Compton" scattering of leptons off seed photons (Ghisellini & Maraschi 1989). Depending on the origin of the seed photons, the leptonic models are divided in two classes. In the "synchrotron-self Compton" (SSC) models, the seed photons come from the synchrotron photon field itself (Marscher & Gear 1985). In external Compton (EC) scenarios, the seed photons are provided by various sources, including the accretion disk and broad emission line regions (Dermer & Schlickeiser 1993). In hadronic models, the VHE emission is produced via the interactions of relativistic protons with matter (Pohl & Schlickeiser 2000), ambient photons (Mannheim 1993), or magnetic fields (Aharonian 2000; Mücke & Protheroe 2001). BL Lac objects are divided into classes defined by the energy of the synchrotron peak: "low-energy-peaked" BL Lacs (LBLs) have their peak in the IR/optical wavelength whereas "high-energy-peaked" BL Lacs (HBLs) peak in the UV/X-ray band (Giommi & Padovani 1994; Padovani & Giommi 1995).

PKS 0548-322 is a nearby (z = 0.069, Fosbury & Disney)1976) and bright BL Lac object hosted by a giant elliptical galaxy of absolute visual magnitude $M_V = -23.4$ (Falomo et al. 1995; Wurtz et al. 1996) which is the dominant member of a rich cluster of galaxies. The synchrotron emission of this object peaks in the X-ray band and therefore it is classified as an HBL (Padovani & Giommi 1995). It is the third BL Lac detected by the HEAO X-ray satellite (Mushotzky et al. 1978). Since then, PKS 0548-322 has been extensively studied by different X-ray experiments and satellites, showing a complex spectral behaviour. The X-ray spectrum deviates from a simple power-law (Urry et al. 1986), and broken power-law models indicate a synchrotron peak energy in the 1–5 keV range. Tueller et al. (2008) reported the detection of PKS 0548-322 in the hard X-ray band by Swift/BAT. Absorption features reported by Sambruna & Mushotzky (1998), were interpreted as the presence of circumnuclear ionized gas, but this has not been confirmed by other spectroscopic observations (Blustin et al. 2004). Thermal emission from the host galaxy on the kpc scale was detected by Chandra (Donato et al. 2003). More details about the X-ray history of this object can be found in Perri et al. (2007). The blazar was not detected in the MeV-GeV range by the EGRET detector (Hartman et al. 1999). PKS 0548-322 is suggested as a candidate VHE emitter by Costamante & Ghisellini (2002). Previous observations failed to detect γ -ray emission from this object. Atmospheric Cherenkov telescope (ACT) experiments set upper limits on the VHE γ -ray flux of this source (CANGAROO: $F_{E>1.5~{\rm TeV}} < 4.3 \times 10^{-12}~{\rm cm}^{-2}~{\rm s}^{-1}$, Roberts et al. 1999; Durham Mark VI telescope: $F_{E>300~{\rm GeV}} < 2.4 \times 10^{-11}~{\rm cm}^{-2}~{\rm s}^{-1}$, Chadwick et al. 2000). The discovery of VHE γ -rays from PKS 0548-322 with the HESS Cherenkov telescopes is presented in this paper (see Sects. 2.1 and 2.2). Contemporaneous observations were carried out in X-ray, UV, and optical (see Sects. 3.1, 3.2 and 3.3) with the Swift satellite. In Sect. 4 a single zone SSC model is applied to the data and we discuss observational prospects with Fermi.

2. HESS observations and results

2.1. HESS observations

The HESS array of atmospheric-Cherenkov telescopes (Aharonian et al. 2006a) observed PKS 0548-322 between October 2004 and January 2008 with the full four-telescope

Table 1. Summary of applied cuts.

Value
2.5 deg
>60 photoelectrons
≥3
≤500 m
< 0.002
$< 0.01 \text{deg}^2$

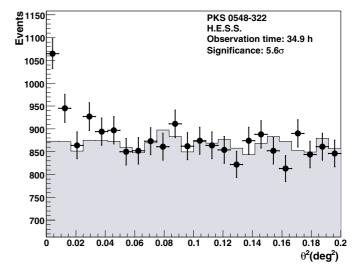


Fig. 1. Distribution of squared angular distance (θ^2) for counts from for on-source and normalized off-source events.

array, for a total observation time of more than 63 h. After the application of quality-selection criteria and a dead-time correction, a total of 34.9 h of good-quality data remain. The mean zenith angle of the observations is 10 degrees, which corresponds to a post-analysis energy threshold of 250 GeV. The results hereafter are based on the HESS 3D-model analysis (see Lemoine-Goumard et al. 2006), where a 3D model is used to reconstruct the detected atmospheric shower induced by γ -rays. For each detected shower, the direction, energy and 3D-width are reconstructed.

 γ -ray-like events are selected using cuts on image size, 3D-width, and telescope multiplicity. Only events that trigger at least three telescopes are kept in order to improve the γ -hadron separation. For the analysis, on-source data are taken from a circular region of radius θ around the source position, and the background is subtracted using the event background rate estimated with the "ring background" model (Aharonian et al. 2006a), for which an annulus at the same distance to the center of the camera as the target position is used (excluding the region close to the source). The cuts applied for the analysis are summarised in Table 1 and are taken from Aharonian et al. (2006c).

2.2. HESS results

The distribution of squared angular distance (θ^2) for counts from the source is given in Fig. 1. A total of $N_{\rm On}=1260$ on-sources events and $N_{\rm Off}=3105$ off-source events are measured. The on-off normalisation factor is $\alpha=\Omega_{\rm On}/\Omega_{\rm Off}=0.336$, where Ω is the solid angle of the respective on- and off-source regions. The observed excess is $N_{\gamma}=N_{\rm On}-\alpha N_{\rm Off}=216~\gamma$ -rays, corresponding to a significance of 5.6 standard deviations according to Eq. (6) from Li & Ma (1983). A two-dimensional

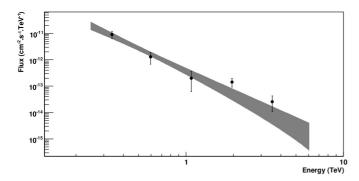


Fig. 2. VHE spectrum of PKS 0548–322. The shaded region represents the 1σ confidence level of the fitted spectrum, using a power-law hypothesis.

Gaussian fit of the excess yields a position $\alpha_{J2000} = 5^h 50^m 38.4^s \pm$ $3.2^{\rm s}$, $\delta_{\rm J2000} = -32^{\circ}16'12.9'' \pm 40.2''$. The measured position is compatible with the nominal position of PKS 0548-322 $(\alpha_{J2000} = 5^h 50^m 40.5^s, \delta_{J2000} = -32^{\circ} 16' 16'')$ at the 1σ level. The differential photon spectrum shown in Fig. 2 is obtained using a forward-folding technique (Piron et al. 2000). Note that the likelihood maximisation provides the best set of parameters corresponding to a power law, with the corresponding error matrix. This is represented in Fig. 2 as a 68% confidencelevel band (grey zone). Points are derived from the residuals in different energy bins for illustration purposes only and plotted with 68% confidence-level error bars in binned flux. For a simple power-law hypothesis of the form $E^{-\Gamma}$, a likelihood maximization yields a spectral index of $2.86 \pm 0.34_{stat} \pm 0.10_{sys}$ and an integral flux: $I(> 250 \text{ GeV}) = (2.7 \pm 0.6_{\text{stat}} \pm 0.5_{\text{sys}}) \times 10^{-12} \text{ cm}^{-2} \text{ s}^{-1}$ $(\chi^2/d.o.f. = 24.2/14)$. This corresponds to ~1.3% of the HESS Crab Nebula flux (see Aharonian et al. 2006a) above the same threshold, well below the upper limits reported by CANGAROO and the Durham Mark VI telescope (Roberts et al. 1999; Chadwick et al. 2000). No evidence for flux variability is seen in the data: fitting a constant flux to the data, rebinned on a yearly timescale, gives a χ^2 of 2.1/3 d.o.f. Furthermore, there was no 1 hour detection $>5\sigma$, which would be detected by HESS if the source flux would have increased by a factor 4. Thus, a factor 4 of variability of the source flux during more than 1 hour is ruled out, and a flux variability factor of $1 + 3/\sqrt{T}$ is excluded during a time T expressed in hours.

3. Multi-wavelength analysis and results

3.1. Swift/XRT data reduction

Observations of PKS 0548–322 were carried out by *Swift* (Gehrels et al. 2004) contemporaneously with HESS for an effective 4.3 ks exposure on November 28, 2006 (obsId 0030836001). The XRT observation was performed in the Photon Count readout mode (Hill et al. 2004). The XRT event files were calibrated and cleaned with standard filtering criteria with the *xrtpipeline* task using the latest calibration files available in the *Swift* CALDB distributed by HEASARC (*SWIFT-XRT-CALDB-11* released in May 2008). Events in the energy range 0.3–10 keV with grades 0–12 were used in the analysis (see Burrows et al. 2005 for a definition of XRT event grades). The source count rate was high enough to cause some photon pile-up in the inner 5 pixels (~9") radius circle within the peak of the telescope Point Spread Function (PSF). Pile-up effect is avoided by selecting events within an annular region with an

inner radius of 5 pixels and an outer radius of ~20 pixels. The background is extracted from a nearby source-free circular region of 20 pixel radius. Ancillary response files for the spectral analysis are generated with the xrtmkarf task, applying corrections for PSF losses (psfflag=yes). The PC mode grade 0-12 response matrix swxpc0to12s0 20010101v011.rmf is used in the fits. The spectrum is binned to ensure a minimum of 50 counts per bin and the 0.3–10 keV recommended energy band is used. The flux is consistent with being constant during the observations. The spectral analysis is performed for the entire duration of the observation. A single power-law ($\Gamma = 1.87 \pm 0.06$), with a Galactic absorption of $N_{\rm H}^{\rm gal} = 2.52 \times 10^{20} \, {\rm cm}^{-2}$ consistent with the Galactic value (Murphy et al. 1996), gives a reasonable fit $(\chi^2/\text{d.o.f.} = 40/25)$. The integrated energy flux between 2 and 10 keV is $F_{2-10 \text{ keV}} = (2.3 \pm 0.2) \times 10^{-11} \text{ erg cm}^{-2} \text{ s}^{-1}$, an intermediate intensity state with respect to previous X-ray observations (Blustin et al. 2004). A broken power-law model with Galactic absorption yields a relatively smooth spectral break $(\Gamma_1 = 1.7 \pm 0.1, \Gamma_2 = 2.0 \pm 0.2, E_{\text{break}} = 1.7^{+1.0}_{-0.6} \text{ keV})$. However, it is not a significantly better fit ($\chi^2/\text{d.o.f.} = 35/25$). In both cases, i.e. with a power-law or a broken power-law, the possible presence of an absorption feature near 0.7 keV is observed. An F-test shows the addition of an absorption edged is significant at the 69% and 92% level for the power-law and broken-power-law cases, respectively. The presence of such an absorption feature is discussed in a recent paper by Blustin et al. (2004). If real, it could be transient, as the analysis of XMM/RGS data by these authors reject the presence of such a feature in their spectra. In the present case, the significance is relatively weak.

Although variability in optical, within a factor 2, has been reported for this source (Perri et al. 2007), no clear indication of X-ray variability has been found in *Swift* observations, confirming Perri et al.'s findings. This would indicate that the source has been observed in a relatively steady state, although the existence of more active periods can not of course be excluded

3.2. Swift/UVOT data reduction

The UltraViolet/Optical Telescope (UVOT) observations were made using 5 filter settings, during the same time slots as the XRT data. Using the standard pipeline products (CALDB 20060917), the sequence of V, B, U, UVW1, UVM2 exposures have been checked for variability. No indication for variability is found and the individual frames are co-added. The reference stars are steady and UVOT photometry is within 0.03 mag consistent with the literature values (Poole et al. 2008). The chosen aperture is 3" radius for all filters to avoid contamination by foreground stars and decrease the background noise. An aperture correction, estimated to be of the order of 10%, has been added to the data. A similar sized region is used to estimate the background. The resulting count rate is corrected for Galactic absorption using a reddening of $E_{B-V}^{\rm gal}$ = 0.035 (Schlegel et al. 1998), consistent (Zombeck 2007) with the $N_{\rm H}^{\rm gal}$ from the power law fit to the *Swift*/XRT data. The color index is then converted into an extinction coefficient using the conversion factor provided by Giommi et al. (2006). The extinctions are shown in Table 2.

¹ http://heasarc.nasa.gov/docs/swift/analysis/threads/ uvot_thread_aperture.html

Table 2. Extinction coefficients for PKS 0548–322 in the UVOT photometric bands.

-		
Filter	$\lambda(\mathring{\mathbf{A}})$	A_{λ} (mag)
\overline{V}	5460	0.112
B	4350	0.147
U	3450	0.182
UVW1	2600	0.2345
UVM2	2200	0.3395
UVW2	1930	0.2905

3.3. ATOM data reduction

Optical observations were taken using the ATOM telescope at the HESS site from November 2006 until January 2009 (Hauser et al. 2004). Absolute flux values have been calculated using differential photometry against two stars calibrated by Smith et al. (1991) (*B* band) and Xie et al. (1996) (*V*, *R*, *I* band). A 4" radius aperture was used for all filter bands.

A total of 312 measurements in 4 filter bands were taken in November 2006, May 2007, September 2007 to March 2008, and October 2008 to January 2009. Within errors, the photometry is compatible with a constant flux value of $m_B = 17.0$, $m_V = 16.2$, $m_R = 15.6$, and $m_I = 14.9$ (4.4/6.7/8.1/10.4 × 10^{-12} erg cm⁻² s⁻¹) for the B, V, R and I band. It is compatible with the assumption that the optical emission comes dominantly from the host galaxy. B and V band are systematically 0.2 mag brighter with respect to UVOT values, but we consider it consistent within the instruments systematic errors (Poole et al. 2008).

4. Spectral energy distribution and discussion

Figure 3 shows the SED of PKS 0548–322. Radio, IR, and optical archival data are taken from the NED² database. X-ray data from Swift/XRT are shown corrected for Galactic absorption, using the energy dependence for the photoelectric cross-section provided by XSPEC. The Swift/UVOT data are corrected for Galactic absorption using the extinction coefficients in Table 2. The Swift/BAT flux level in the 14–195 keV range reported by Tueller et al. (2008) is interpreted as an upper limit in the SED, and this for several reasons. First, this flux is higher by a factor of 2 compared to the 2-10 keV XRT flux, and is not consistent with the spectral index after the energy break found in the Swift/XRT analysis. Furthermore, these hard X-ray observations were integrated over 9 consecutive months that are not contemporaneous with the HESS observations, and variability cannot be ruled out. Secondly, Tueller et al. (2008) use a spectral index of 2.15 for all their sources. Using the BeppoSAX fit (Perri et al. 2007), the index would be 2.3–2.8 in the energy range 14– 195 keV. Hence, the harder assumption made by Tueller et al. (2008) probably overestimates the actual flux in that band. The upper limits from EGRET (Hartman et al. 1999), CANGAROO (Roberts et al. 1999) and Mark VI Durham telescope (Chadwick et al. 2000) are also displayed. The 1σ confidence level of the VHE spectra measured by HESS is shown, as well as the one year Fermi upper limits (Abdo et al. 2009), estimated at the decorrelation energy (where the upper limit doesn't depend on the assumed spectral index).

A simple one-zone, homogeneous, time independent, synchrotron self-Compton (SSC) leptonic model is applied to

interpret the contemporaneous observations by HESS, *Swift*, and ATOM. The radio data is assumed to originate from an extended region farther along the jet and the bump in IR-optical is attributed to emission from the host galaxy. Hence, these data are not fitted by the model.

The SSC model describes the system as a spherical emitting region of radius R, filled with a tangled magnetic field B, and propagating with a bulk Doppler factor δ (e.g. Band & Grindlay 1985; Katarzyński et al. 2001; Giebels et al. 2007). The energy distribution function (EDF) of the radiating leptons is described by a broken power-law, with indices n_1 and n_2 , between Lorentz factors γ_{\min} and γ_{\max} , with a break energy γ_{break} and a normalisation factor K. The absorption by the extragalactic background light (EBL) is taken into account, adopting the model of Franceschini et al. (2008). The luminosity distance is $d_{\text{L}} = 9.6 \times 10^{26}$ cm, assuming the following cosmological parameters: $H_0 = 70 \, \text{km s}^{-1} \, \text{Mpc}^{-1}$, $\Lambda = 0.7$, $\Omega = 0.3$, $q_0 = -0.5$.

The model parameters are underconstrained, and many different solutions provide a satisfactory fit of both X-ray and VHE spectrum. We fit the data assuming that the flux did not exceed the (non-contemporaneous) Fermi upper limit at the time the HESS observations occured. The parameters used in the model are summarised in Table 3. Data can be fitted with a reasonable bulk Doppler factor $\delta = 10$. A lower value would result in a significant internal $\gamma - \gamma$ absorption. The EDF is a broken power-law with indices $n_1 = 2.2$ and $n_2 = 3$, constrained by the shape of the synchrotron spectrum. These values are compatible with the index of the broken power-law that fits the X-ray data from Swift/XRT. We emphasize that the value of the break $\Gamma_2 - \Gamma_1$ observed by *Swift* is compatible (within errors) with 0.5, and the dominance of the synchrotron component compared to the Compton one is consistent with a relativistic plasma losing its energy primarily via synchrotron cooling. The EDF is defined between $\gamma_{\min} = 1$ and $\gamma_{\max} = 5 \times 10^6$. The value of the maximal Lorentz factor γ_{max} is not well constrained due to the lack of contemporaneous observation in the hard X-ray range. The break energy in the EDF is associated with the synchrotron break that is detected around 4×10^{17} Hz. In the model, the energy break depends on the magnetic field of the emitting region with the following relation: $\gamma_{\text{break}} \propto (B\delta)^{-1/2}$, and is thus well constrained for a given Doppler factor. By choosing a value for the magnetic field B, the two last parameters of the model (K and R) are constrained by the flux in X-ray and at VHE.

With the adopted parameters, the emitting region is out of equipartition with a ratio of the particle energy density to the magnetic energy density $u_e/u_B = 30$. However this high value is in agreement with that usually derived in VHE blazars using one-zone models. One can also compute from these parameters a synchrotron cooling timescale $t_{\rm cool} \sim 280$ ks at the energy break, smaller than the source crossing time $t_{cross} = R/c = 640 \text{ ks}$. Both values must be divided by $\delta = 10$ to give an apparent dynamical timescale $t_{\text{var}} = R/\delta c \sim 64 \text{ ks}$, and an apparent cooling timescale ~28 ks, both being less than one day. The absence of a clearly detected short term variability does not allow to put a strong constraint on these parameters, although historical observations do exhibit some variability at year scale (Blustin et al. 2004), which is clearly compatible with these values. The radius of the emitting source derived from the model is about a few hundreds times the gravitational radius of the blazar's central black hole, assuming a mass of $M_{\rm bh} \sim 10^{8.5}~M_{\odot}$ (Barth et al. 2003). A larger Doppler factor could give an equally good fit with a smaller radius, a smaller break Lorentz factor, a larger B field, but a higher ratio of particle to magnetic energy density, so more out of equipartition. However these solutions would be favored if

² The NASA/IPAC Extragalactic Database (NED) is operated by the Jet Propulsion Laboratory, California Institute of Technology, under contract with the National Aeronautics and Space Administration.

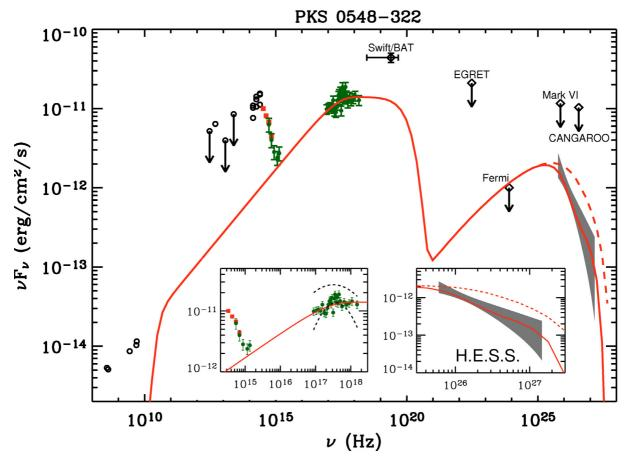


Fig. 3. Spectral energy distribution of PKS 0548–322. Open circles: Radio, IR, and optical archival data are from the NED database. Fill red squares: ATOM data. Fill green circles: *Swift* observations contemporaneous with HESS observations (corrected for Galactic absorption). Open diamonds: upper limits from *Swift*/BAT, EGRET, Mark VI, and CANGAROO. The shaded region represents the 1σ confidence bounds of the spectrum observed by HESS above 250 GeV. The dotted lines at VHE show the spectrum of the source de-absorbed of the EBL attenuation. The left-hand side inlay details a portion of the observed UV to X-ray spectrum. The dotted lines are the low level and high level flux observed with *Swift* and reported in Perri et al. (2007). The right-hand side inlay details the HESS spectrum. The upper limits deduced from first year *Fermi* observations (Abdo et al. 2009) are also reported.

Table 3. Parameters used to fit the data (see text for further details).

δ	$\frac{R}{[10^{16} \text{cm}]}$	<i>B</i> [G]	<i>K</i> [cm ³]	u_e/u_B	$\gamma_{ m min}$	γ break	$\gamma_{ m max}$	n_1	n_2
10	1.9	0.1	2.6×10^{3}	30	1	2.7×10^{5}	5×10^{6}	2.2	3.0

shorter variability timescales were detected. In any case, the low Compton to synchrotron flux ratio indicates that the source is (on average) far from the Compton catastrophe, although more intense, short-lived flares can not be excluded.

5. Conclusion

Observations performed by HESS from 2004 up to 2008 have established PKS 0548–322 as a VHE γ -ray source amongst the closest blazars. The VHE flux is consistent with being constant within the HESS observation period. The contemporaneous X-ray data can be fit by a broken power-law model with Galactic absorption.

For the first time for this source, a SED comprising contemporaneous optical, UV, X-ray and VHE measurements is made. A one-zone SSC model, taking into account absorption by the EBL, provides a satisfactory description of these data. Observations of this object with *Fermi* should help to place

stronger constraints on the model parameters by building a more complete SED of the object. It is a further confirmation that the proportion of TeV sources among close blazars is fairly high. The Doppler factor used in the modeling by a simple one-blob model is compatible with the value commonly adopted for relativistic jets, although, as is often the case for TeV sources, no superluminal motion has been reported for this object. The addition of new objects to the set of "high-frequency-peaked" BL Lacs observed at VHE, combined with Fermi data, should soon enable population studies and insights into the underlying physical processes.

Acknowledgements. The support of the Namibian authorities and of the University of in facilitating the construction and operation of HESS is gratefully acknowledged, as is the support by the German Ministry for Education and Research (BMBF), the Max Planck Society, the French Ministry for Research, the CNRS-IN2P3 and the Astroparticle Interdisciplinary Programme of the CNRS, the U.K. Science and Technology Facilities Council (STFC), the IPNP of the Charles University, the Polish Ministry of Science and Higher Education, the South African Department of Science and Technology and National Research

Foundation, and by the University of Namibia. We appreciate the excellent work of the technical support staff in Berlin, Durham, Hamburg, Heidelberg, Palaiseau, Paris, Saclay, and in Namibia in the construction and operation of the equipment.

This research has made use of the NASA/IPAC Extragalactic Database (NED) which is operated by the Jet Propulsion Laboratory, California Institute of Technology, under contract with the National Aeronautics and Space Administration.

The authors acknowledge the use of the publicly available Swift data, as well as the public HEASARC software packages.

References

Abdo, A. A., Ackermann, M., Ajello, M., et al. 2009, ApJ, 707, 1310

Aharonian, F. A. 2000, New Astron., 5, 377

Aharonian, F., Akhperjanian, A., Beilicke, M., et al. 2002, A&A, 393, 89

Aharonian, F., Akhperjanian, A. G., Bazer-Bachi, A. R., et al. 2005, A&A, 441,

Aharonian, F., Akhperjanian, A. G., Bazer-Bachi, A. R., et al. 2006a, A&A, 457,

Aharonian, F., Akhperjanian, A. G., Bazer-Bachi, A. R., et al. 2006b, Nature, 440, 1018

Aharonian, F., Akhperjanian, A. G., Bazer-Bachi, A. R., et al. 2006c, A&A, 455,

Aharonian, F., Akhperjanian, A. G., Bazer-Bachi, A. R., et al. 2007, ApJ, 664,

Band, D. L., & Grindlay, J. E. 1985, ApJ, 298, 128

Barth, A. J., Ho, L. C., & Sargent, W. L. W. 2003, ApJ, 583, 134

Blandford, R. D., & Rees, M. J. 1978, Phys. Scr., 17, 265

Blustin, A. J., Page, M. J., & Branduardi-Raymont, G. 2004, A&A, 417, 61 Burrows, D. N., Hill, J. E., Nousek, J. A., et al. 2005, Space Science Rev., 120, 165

Campana, 2005, Swift-XRT-CALDB-09

Chadwick, P. M., Daniel, M. K., Lyons, K., et al. 2000, A&A, 364, 450

Costamante, L., & Ghisellini, G. 2002, A&A, 384, 56

Dermer, C. D., & Schlickeiser, R. 1993, ApJ, 416, 458

Donato, D., Gliozzi, M., Sambruna, R. M., & Pesce, J. E. 2003, A&A, 407, 503

Falomo, R., Pesce, J. E., & Treves, A. 1995, ApJ, 438, L9

Fosbury, R. A. E., & Disney, M. J. 1976, ApJ, 207, L75

Franceschini, A., Rodighiero, G., & Vaccari, M. 2008, A&A, 487, 837

Gehrels, N., Chincarini, G., Giommi, P., et al. 2004, ApJ, 611, 1005

Ghisellini, G., & Maraschi, L. 1989, ApJ, 340, 181

Giebels, B., Dubus, G., & Khélifi, B. 2007, A&A, 462, 29

Giommi, P., & Padovani, P. 1994, MNRAS, 268, L51

Giommi, P., Blustin, A. J., Capalbi, M., et al. 2006, A&A, 456, 911

Gorenstein, P. 1975, ApJ, 198, 95

Hartman, R. C., Bertsch, D. L., Bloom, S. D., et al. 1999, ApJS, 123, 79

Hauser, M., Möllenhoff, C., Pühlhofer, G., et al. 2004, Astron. Nachr., 325, 659 Hill, J. E., Burrows, D. N., Nousek, J. A., et al. 2004, in X-Ray and Gamma-Ray Instrumentation for Astronomy XIII, ed. K. A. Flanagan, & O. H. W. Siegmund, Proc. SPIE Conf., 5165, 217

Katarzyński, K., Sol, H., & Kus, A. 2001, A&A, 367, 809

Krawczynski, H., Sambruna, R., Kohnle, A., et al. 2001, ApJ, 559, 187

Lemoine-Goumard, M., Degrange, B., & Tluczykont, M. 2006, Astropart. Phys.,

Li, T.-P., & Ma, Y.-Q. 1983, ApJ, 272, 317

Mannheim, K. 1993, A&A, 269, 67

Marscher, A. P., & Gear, W. K. 1985, ApJ, 298, 114

Mücke, A., & Protheroe, R. J. 2001, Astropart. Phys., 15, 121

Murphy, E. M., Lockman, F. J., Laor, A., & Elvis, M. 1996, ApJS, 105, 369

Mushotzky, R. F., Boldt, E. A., Holt, S. S., et al. 1978, ApJ, 226, L65

Padovani, P., & Giommi, P. 1995, ApJ, 444, 567

Perri, M., Maselli, A., Giommi, P., et al. 2007, A&A, 462, 889

Piron, F., & The CAT Collaboration 2000, AIP Conf. Ser., 515, 113

Pohl, M., & Schlickeiser, R. 2000, A&A, 354, 395

Poole, T. S., Breeveld, A. A., Page, M. J., et al. 2008, MNRAS, 383, 627

Primack, J. R., Bullock, J. S., Somerville, R. S., & MacMinn, D. 1999, Astropart. Phys., 11, 93

Roberts, M. D., McGee, P., Dazeley, S. A., et al. 1999, A&A, 343, 691

Sambruna, R. M., & Mushotzky, R. F. 1998, ApJ, 502, 630

Schlegel, D. J., Finkbeiner, D. P., & Davis, M. 1998, ApJ, 500, 525 Smith, P. S., Jannuzi, B. T., & Elston, R. 1991, ApJS, 77, 67S

Tashiro, M., Makishima, K., Ohashi, T., et al. 1995, PASJ, 47, 131

Tueller, J., Mushotzky, R. F., Barthelmy, S., et al. 2008, ApJ, 681, 113 Urry, C. M., & Padovani, P. 1995, PASP, 107, 803

Urry, C. M., Mushotzky, R. F., & Holt, S. S. 1986, ApJ, 305, 369

Wurtz, R., Stocke, J. T., & Yee, H. K. C. 1996, ApJS, 103, 109 Xie, G. Z., Zhang, Y. H., Li, K. H., et al. 1996, AJ, 111, 1065 Zombeck, M. 2007, Handbook of Space Astronomy and Astrophysics, 3rd edn

- Max Planck Institut für Kernphysik, PO Box 103980, 69029 Heidelberg, Germany
- Yerevan Physics Institute, 2 Alikhanian Brothers St., 375036 Yerevan, Armenia
- Centre d'Étude Spatiale des Rayonnements, CNRS/UPS, 9 av. du Colonel Roche, BP 4346, 31029 Toulouse Cedex 4, France
- Universität Hamburg, Institut für Experimentalphysik, Luruper Chaussee 149, 22761 Hamburg, Germany
- Institut für Physik, Humboldt-Universität zu Berlin, Newtonstr. 15, 12489 Berlin, Germany
- ⁶ LUTH, Observatoire de Paris, CNRS, Université Paris Diderot, 5 place Jules Janssen, 92190 Meudon, France
- IRFU/DSM/CEA, CE Saclay, 91191 Gif-sur-Yvette, Cedex, France
- University of Durham, Department of Physics, South Road, Durham DH1 3LE, UK
- Unit for Space Physics, North-West University, Potchefstroom 2520, South Africa
- Laboratoire Leprince-Ringuet, École Polytechnique, CNRS/IN2P3, 91128 Palaiseau, France
- ¹¹ Laboratoire d'Annecy-le-Vieux de Physique des Particules, Université de Savoie, CNRS/IN2P3, 74941 Annecy-le-Vieux, France
- Astroparticule et Cosmologie (APC), CNRS, Université Paris 7 Denis Diderot, 10 rue Alice Domon et Léonie Duquet, 75205 Paris Cedex 13, France³
- Dublin Institute for Advanced Studies, 5 Merrion Square, Dublin 2, Ireland
- Landessternwarte, Universität Heidelberg, Königstuhl, 69117 Heidelberg, Germany
- Laboratoire de Physique Théorique et Astroparticules, Université Montpellier 2, CNRS/IN2P3, CC 70, Place Eugène Bataillon, 34095 Montpellier Cedex 5, France
- Universität Erlangen-Nürnberg, Physikalisches Institut, Erwin-Rommel-Str. 1, 91058 Erlangen, Germany
- Laboratoire d'Astrophysique de Grenoble, INSU/CNRS, Université Joseph Fourier, BP 53, 38041 Grenoble Cedex 9, France e-mail: gilles.henri@obs.ujf-grenoble.fr
- Institut für Astronomie und Astrophysik, Universität Tübingen, Sand 1, 72076 Tübingen, Germany
- LPNHE, Université Pierre et Marie Curie Paris 6, Université Denis Diderot Paris 7, CNRS/IN2P3, 4 place Jussieu, 75252 Paris Cedex 5,
- Charles University, Faculty of Mathematics and Physics, Institute of Particle and Nuclear Physics, V Holešovičkách 2, 180 00 Prague, Czech Republic
- Institut für Theoretische Physik, Lehrstuhl IV: Weltraum und Astrophysik, Ruhr-Universität Bochum, 44780 Bochum, Germany
- University of Namibia, Private Bag 13301, Windhoek, Namibia
- Obserwatorium Astronomiczne, Uniwersytet Jagielloński, ul. Orla 171, 30-244 Kraków, Poland
- Nicolaus Copernicus Astronomical Center, ul. Bartycka 18, 00-716 Warsaw, Poland
- School of Physics & Astronomy, University of Leeds, Leeds LS2 9JT, UK
- School of Chemistry & Physics, University of Adelaide, Adelaide 5005, Australia
- Toruń Centre for Astronomy, Nicolaus Copernicus University, ul. Gagarina 11, 87-100 Toruń, Poland
- Instytut Fizyki Jądrowej PAN, ul. Radzikowskiego 152, 31-342 Kraków, Poland
- European Associated Laboratory for Gamma-Ray Astronomy, jointly supported by CNRS and MPG

³ UMR 7164 (CNRS, Université Paris VII, CEA, Observatoire de Paris).